


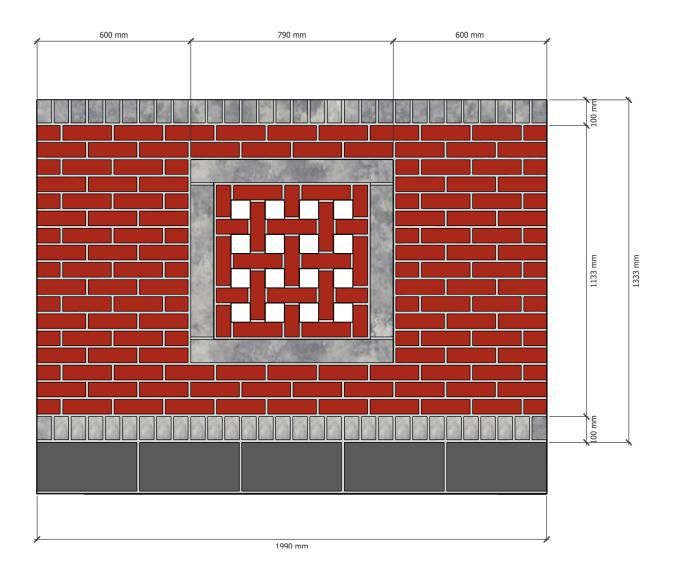
SKILLS ALBERTA 2025

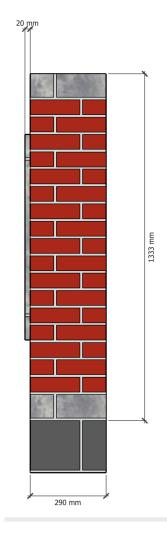
Bricklaying Project

Della Robbie Decorative Panel











PROJECT NOTES

- 1. Block base course is used as a leveling course and is not marked. Fill cores with scrap brick and mortar.
- 2. Joint finishes
 - a. Block base: Round Joint bed joint and verticals.
 - b. Field brick: Rake Joint 4-5mm depth. Joint against panel frame to be same depth as field joints
 - c. Top rowlock: Round Joint on top. Rake Joint on face (4-5mm depth)
 - d. Della Robbie panel: Flat/Flush joint inside of openings. Round Joint on face. Flush joint against panel boarder.
- 3. Hammer cut halves and lay cut to inside of project.

