Contest Description Edmonton Expo Centre, Edmonton May 7 & 8, 2025

EVENT: Sheet Metal Work	LEVEL: Post-Secondary
WORLDSKILLS TRADE #: 14	LOCATION: Hall A, Edmonton Expo Centre, Edmonton
DURATION: 10 Hrs. (Two Days)	

COMPETITION SCHEDULE:

May 7:

ORIENTATION/	8:00AM
COMPETITION	8:30AM
BREAK	10:15AM-10:30AM
LUNCH	11:30AM-12:00 NOON
COMPETITION	12:00 NOON-2:00PM
BREAK	2:00PM-2:15PM
COMPETITION	2:15PM-3:30PM

May 8:

ORIENTATION/	8:00AM
COMPETITION	8:30AM
BREAK	10:15AM-10:30AM
LUNCH	11:30AM-12:00
	NOON
COMPETITION	12:00 NOON-
	1:15PM

Please Note: This document is subject to change as competition information is updated. Competitors are responsible for staying up to date with the most recent information. Check the footer for last updated date. Changes will be highlighted in yellow.

CONTEST INTRODUCTION

Workers in the Sheet Metal trade fabricate and install a wide variety of construction related items using sheet metal or plastic material components. The heating, ventilation and air-conditioning systems (HVAC) that control the temperature, humidity and total air quality in residential, commercial, and industrial buildings by precisely following blueprints, design specifications and manufacturer's instructions. A Sheet Metal worker requires highly specialized and up to date skills to accomplish the various tasks involved in the trade.

In Sheet Metal, technicians work with a variety of precision measuring tools to manipulate conditions such as pressures in air flow in duct systems. Voltmeters, pressure gauges, manometers and other















testing devices are used in analyzing system performance. When servicing equipment, they must use extreme care in working with the different components of the HVAC systems because of some of the intricate systems.

TRAITS & TALENTS

For a successful career in Sheet Metal, you should have an aptitude for electronics and a curiosity about how things work. You must be courteous and tactful, and have good communication and listening skills for dealing with customer's needs in heating, ventilation, air conditioning problems, custom work, air balancing and small welding jobs. Good math skills and computer and problem-solving skills are important assets for working in this profession. It is also necessary to be physically fit as lifting and moving heavy equipment is sometimes required.

THE WORKPLACE

Sheet Metal workers apply their trade in commercial, industrial and residential buildings – anywhere that you would find HVAC and commercial stainless-steel kitchen equipment. They are employed by heating and ventilation contractors. Their skills are in demand in all sectors, and they are learning constantly since the technology involved is always changing. They often work indoors in cramped and awkward positions or at great heights on large commercial buildings.

RELATED OCCUPATIONS:

- Boilermaker
- Refrigeration & Air Conditioning
- Steel Fabricators
- Roofing
- Gas Fitter B
- Welder

SKILLS AND KNOWLEDGE TO BE TESTED

Sheet metal layout and fabrication skills.

PROJECT DESCRIPTION

The project will be in Imperial & SI units and may include, but not necessarily all the following skills.













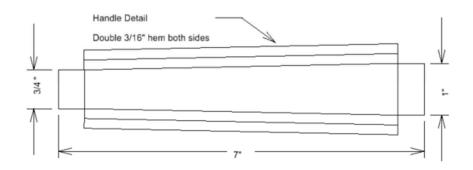


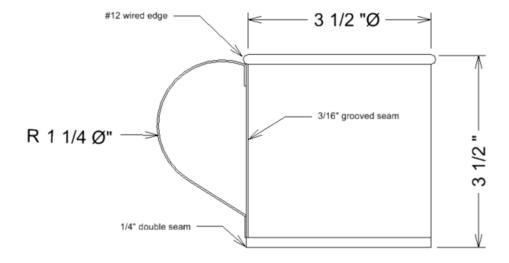


ISOMETRIC DRAWING

This project will not be exactly as shown here.

<u>Cup</u>











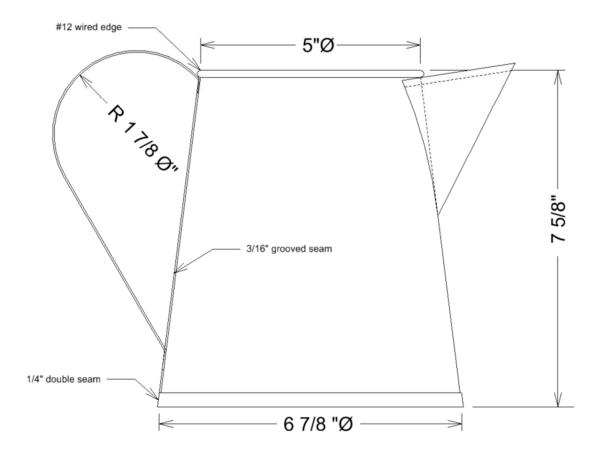








Pouring Jug

















Layout Skills

- Simple layout from plan view of a rectangular change fitting.
- Any of the following rectangular fittings (All changes in size must occur on the cheeks)
 - Offsets
 - Elbows
 - Y-Branches
 - o Take-offs
 - Simple layout

Methods of Fastening and Joining

- Rivets
 - o Pop
 - Solid
- Sheet metal screws
- Welding
 - o MIG
 - Spot (Resistance)
- Wired edges
- Single and double seams
- Lap and spot
- Hammerlock (Round or rectangular)
- Pittsburgh (Irish) lock
- Slip and drive, groove seam, wired edge, elbow seam

EQUIPMENT & MATERIALS

Equipment and Materials Competitors Must Supply:

The following hand tools are recommended as a basic set to be supplied by the competitor. This list may be augmented by the competitor, but certain specialized tools may be subject to approval by the committee.

Screwdrivers (Standard and Robertson)	Combination snips	Aviation snips (left and
		right cutting)
Standard vise grips (2 sets)	Hack saw	Flat file
C-clamp vise grips (2 sets)	Hand seamers	Half round file
Combination Square	Adjustable wrench	12" and 36" rulers
Tee square	Tape measure and pee wee tape	Center punch

















Framing square	Protractor	Scratch awl
Dividers (2 sets)	Marking gauge	Mallet (wood)
Trammel points	Tinners hammer	Body hammer

Equipment and Materials Supplied by Committee:

Flat metal table for welding and grinding (1 for all comp.)	Hand groovers / Rivet set
	4' x 8' work surface (1 per comp.)
MIG welder's c/w 030" wire	Stool (1 per comp.)
Welding helmets 110V power bar (1 per competit	
Face shields	Box and pan brake – 16-gauge min. (1 for
	all comp.)
Standard hand brake – 16-gauge min. (1 for all comp.)	30" bar folders (2 for all comp.)
Bench vise (1 for 2 comp.)	Stake holders (2 for all comp.)
3' foot shear – 16-gauge min. (2 for all comp.)	4 ½ "angle grinders c/w flexible pads and
	discs (3 for all comp.)
Unishears or equivalent – 16-gauge CRS cap. (3 for all	Funnel (blowhorn) stakes (2 for all
comp.)	competitors)
Hatchet (knife) stakes (2 for all comp.)	Electric hand drills c/w drill bits (3 for all
	comp.)
Bevel edge square stakes (2 for all comp.)	Scrap metal bin
Hollow mandrel stakes (4 for all comp.)	Brooms (2)
Deep throat comb.	#8 x ½" and #10 x ¾" TEK screws
Rotary machine c/w wheels (1 for 4 comp.)	Pop rivets (copper) & Solid rivets
2" x 36" rolls (2 for all comp.)	20 to 26-gauge galvanized iron
Glass	24-gauge Brass Sheets
16-gauge CRS	16 – 20 -ounce copper sheets

SAFETY

The health, safety and welfare of all individuals involved with Skills Canada Alberta are of vital importance. Safety is a condition of participation with Skills Canada Alberta and shall not be sacrificed for the sake of expediency. At the discretion of the judges and technical committees, any competitor can be denied the right to participate should they not have the required proper safety equipment and/or act in an unsafe manner that can cause harm to themselves or others.















Safety Requirements Supplied by the Competitor

- CSA approved Steel Toed footwear
- Safety glasses
- Welding gloves
- *Competitors are required to follow all industry safety standards during the competition.
- *Competitors will not be allowed into the competition area without the required safety equipment.

JUDGING CRITERIA:

Objective		Subjective	
Critical Dimensions	20%	Seams, Edges and Fasteners	20%
Secondary Dimensions	10%	Fit and Forming	20%
Square and Parallel	5%	MIG Welding	5%
Material Usage	5%	Overall Appearance	15%
Objective Total	40%	Subjective Total	60%

The judging is divided into two categories, objective and subjective. The objective marking is done as a group for every competitor and every judge for every competitor does the subjective marking. All subjective marks are out of 10 points and are weighted accordingly in the final calculation. Subjective marks must not have a range of more than 3 points between judges. All dimensions are outside unless otherwise noted.

ADDITIONAL INFORMATION

Skills Canada Alberta Regional and Provincial Rules and Regulations

Regional and Provincial Rules and Regulations

Test Project change at the Competition

Where a Test Project has been circulated to competitors in advance, the PTC can change the project up to a maximum of 30% of the work content for the competition.

Lunch

Lunch for competitors will be provided by Skills Canada Alberta.















Parking & Venue Maps:

Parking is FREE for all attendees.

Attendees **MUST** register for FREE parking by clicking the below link. Attendees can pre-register their vehicle at anytime prior to the PSCC, or register onsite at the PSCC.

https://www.offstreet.io/location/81V8R1Z6

http://edmontonexpocentre.com/attend/parking/

Opening Ceremonies / Competitor Registration

Opening Ceremonies for the PSCC will take place on Tuesday May 6, 2025, at 6:00 pm in Hall D of the Edmonton EXPO Centre. Admission is free, and everyone is welcome to attend. It is important to note that competitor registration will open immediately following the Opening Ceremonies.

Awards Ceremony

The Awards Ceremony will take place on Thursday May 8, 2025, at 6:30 pm in Hall D of the Edmonton EXPO Centre. Admission is free and everyone is welcome to attend. The Awards Ceremony will be shown live at http://skillsalberta.com/

Team Alberta Information

Team Alberta will be selected at the PSCC Awards Ceremony. Gold medalists will then be eligible to participate at the Skills Canada National Competition (SCNC) on May 28- May 31, 2025, in Regina, SK. It is recommended that competitors review the SCNC contest description to be familiar with the national contest description and project at

https://www.skillscompetencescanada.com/en/calendars/category/skills-canada-national-competition/

During the PSCC Awards Ceremony on Thursday May 8, 2025, gold medalists will be given their Team Alberta information package and will confirm their participation in the SCNC. Students must be present at the Awards Ceremony to claim their position on Team Alberta. If the Gold medalist is not able to attend SCNC, the next top ranking individual will be asked to participate. If a student is not able to attend the Awards Ceremony a letter confirming the student's interest in Team Alberta participation must be emailed to javierad@skillsalberta.com prior to the start of competition on May 7, 2025.

Please prepare your students in advance to accept a position on Team Alberta and review how your school will support their participation.















Please see this link for additional Team Alberta information: https://skillsalberta.com/team-alberta/

Questions?

Please contact Mike Sury MikeS@SkillsAlberta.com

COMMITTEE MEMBERS

Darryl Ficht	Travis Wylie
Cory Wilson	Brent Rogoski
Ian Cook	Heath Foster
Jim Fehr	Wayne Richardson
Brian A McBride	Chris Taylor
Joe Kubiski	Steven Rusnak
	Wilma Agnew













